

GLT43300, GLT43301, GLT43302, GLT43303, GLT43304, GLT43308

433MHz HAND HELD GIGALINKTMTRANSMITTERS

Features

- One, two, three, four & eight channels.
- More than four billion code combinations and no dipswitch visible, enabling it to be used for high security applications.
- 433 MHz transmissions. No interference from electrical noise and other signals.
- Microcontroller technology, replaces the traditional dipswitch coding which eliminates any possible code grabbing.
- Built-in battery monitor. Red LED indicates to the user when the battery is flat.
- Ability to program un-limited number of transmitters to a receiver, making expandability unlimited.
- Uses Gigalink technology, this involves using a receiver cable to program the transmitter. Some transmitters and receivers are programmed through the air. This is very risky since another person can grab your code.

Applications

- Security, wireless activation/deactivation of domestic or industrial alarms
- Gate operation
- Panic buttons
- Remote Activation of lights
- Simultaneous operation of multiple on/off functions

Description

The hand held 433MHz GIGALINKTM transmitters are an advanced Remote Control technology available in the world today. GIGALINKTM is an invention that has revolutionised the entire Remote Control technology including Elsema's earlier version of FMT- ... and FMR- ... series. The GLT43301/2/3/4/8 state-of-the-art invention brings a new dimension in the world of Remote Control technology in domestic, commercial and industrial applications.

Operating Distance

An operating distance (in conjunction with our GLR433.. series receivers) of 350 metres is possible with the GLT43300/1/2/3/4 and 500metres with GLT43308.

The operating distance depends upon the receiver antenna and location. An independent test revealed the following ranges:

Range (Metres)	Receiver Antenna	Receiver Type
50	345 mm Long Wire	GLR433
200	690 mm Long Wire	GLR433
350	ANT433S	GLR433
500 (GLT43308)	ANT433S	GLR433

Range tests were done in an open area test site with line-of-sight operation and the receiver antenna wire was fixed vertically, away from any metal objects.


Case

The hand held GIGALINKTM transmitters are supplied with a case. There is also sufficient space on the rear of the case to place additional stickers such as your telephone contact, local authorities approval numbers etc.



ELSEM

Products in the Range





Technical Data			
Model	GLT43301, GLT43302, GLT43303, GLT43304	GLT43308	
Power Supply	9V Battery (Applied to the battery Clip)	9V Battery (Applied to the battery Clip) or 10-16VDC (Only applied to + & - terminals)	
Current Consumption	Max 35mA at 8VDC (Only when transmitting)		
Standby Current	10uA (Typical)		
Transmission Modes	Continuous - Transmits as long as the channel is activated.		
Battery Monitor	LED flashes at 1Hz, during transmission, when battery voltage is at 6.5V (flat 9V battery)		
Operating Freq	433.920MHz (Other frequencies available on request. Refer to the table below)		
Carrier Freq Tolerance	Crystal controlled 30 parts per million		
Operating Temperature Range	-5 to 50°C		
Radiated RF Power Output	100uW		
Antenna	Built-in loop Antenna		
Type of Emission	AM 100% depth		
Freq Deviation Limiting	1600 - 1900Hz non-return to zero		
Modulation Freq	120Hz to 1.8kHz (15% tolerance)		
Spurious Transmission	At least -60dB / carrier		
Necessary Bandwidth	±2.5kHz		
Digital Coding System	Microcontroller based 96-bit word		
Code Combination	Approximately 4.3 billion		
Digital Channels	1, 2, 3 or 4 channels. The type of membrane label determines the number of channels. Customers can fit custom- made membrane labels	8 channels. On board 16-pin IC socket. Channels are addressed by joining opposite side of the IC socket pins. Elsema has a 16- pin 35cmm ribbon cable plug available	
Dimension	81 x 56 x 24mm	130 x 67 x 27mm (GLT43308) 70 x 50 x 14mm (GLT43308NC)	
Weight	51g excluding battery	60g (GLT43308) 35g (GLT43308NC)	
Useable Receivers	GLR433 series		
Useable Operating Range	Up to 350m; depending on receiver antenna and location	Up to 500m; depending on receiver antenna and location	

Available Frequencies

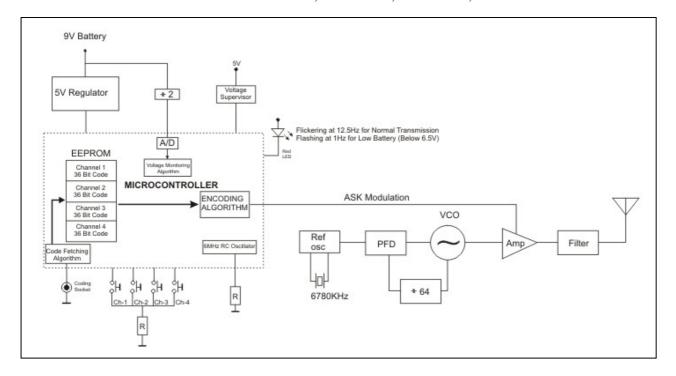
SF2	433.664 MHz
SF3	433.408 MHz
SF4	433.152 MHz
SF5	434.688MHz
SF6	434.432 MHz

Special Frequency products can be made upon request. There is a minimum quantity order of 10. Please quote Correct SF number when ordering transmitters on special frequencies.

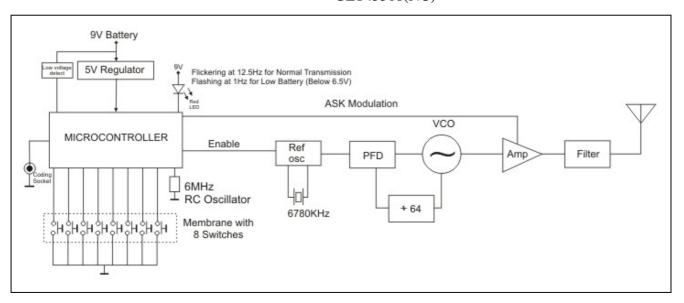


Block Diagram

GLT43301, GLT43302, GLT43303, GLT43304

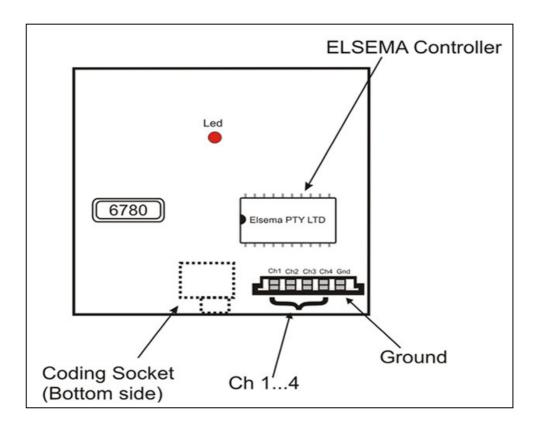


GLT43308(NC)

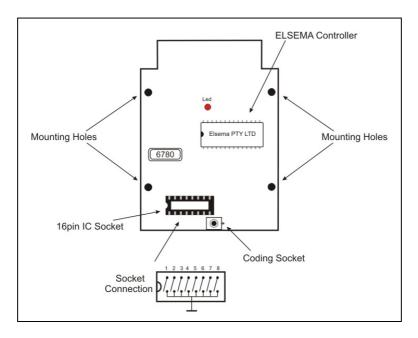




Connection Diagram GLT43300NC



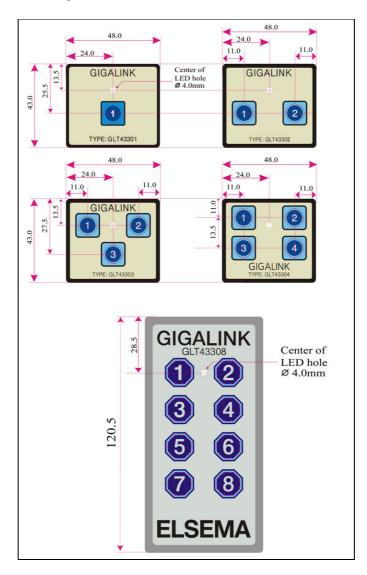
Connection Diagram GLT43308NC





Customised labels

The transmitters are available without the front labels. Customers can purchase the GLT43300NL, which is a hand held GIGALINKTM transmitter without the front labels. This enables the customers to fit their custom made labels that can be a 1, 2, 3 or 4 channels. This has the advantage of customers only stocking one model to function as a 1, 2, 3 and 4 channel. Details of label dimensions are given below.



Customers who wish to have their own membranes can email us their designs.

Send your designs to mem@elsema.com

You can have your own company logo and specific text printed on the membranes. e.g. Up, Down, Right and Left or Start, Stop etc.

The minimum quantity for custom membranes is 10 pieces per order.

Elsema Ptv Ltd

3/10 Hume Rd, Smithfield NSW 2164

Ph: 02 9609 4668 Fax: 02 9725 2663

Website: www.elsema.com

Distributed by: